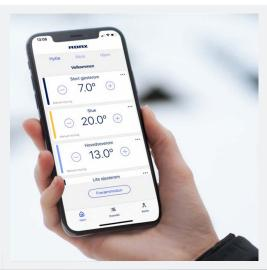




Description | Basic Info | Data Sheet









CLEA WiFi



The CLEA is perfect for domestic and commercial applications. Available with a White or Black glass front panel .

We offer a several power outputs: 600w, 800w, 1000w and 1200w.

This heater is designed to be wall mounted, however portable free standing legs are available.

Fast and Efficient Heating

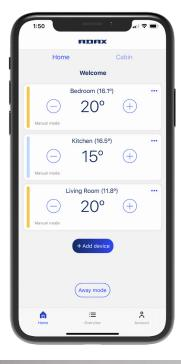
Using natural convection, the CLEA will instantly starts to provide heat. Quickly heating the room up to the desired temperature. As there's no fan, the heater operates silently., Letting you relax and enjoy the comforting warmth produced.



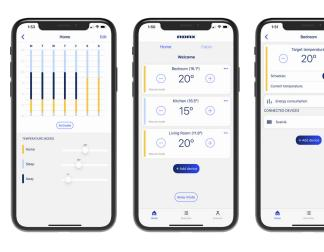
- Fully compliant with ERP/Lot20 regulations.
- Requires no additional hubs or gateways
- · Digital temperature display
- Adjustable thermostat
- Programmable timer
- 340mm standard height (NP) / 222 mm low profile (NL) models
- Full 24/7 programming and temperature control.
- Open window recognition.
- Adaptive heating start
- Easy to install wall bracket system included.
- 3 pin UK plug fitted: Class 2 double insulated
- Anti tamper Lock
- 5 year product guarantee.
- Made in Europe with full European certification.
- IP24 splash proof

Works with:






Control your heating with your phone!





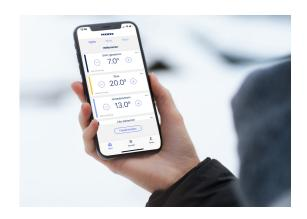
The ADAX App is a free download. Available in IOS, Android and Windows Store

The App also features an smart meter, which helps you keep an eye on how much energy is being used.



In built WiFi

You don't need to buy any expensive hubs or gateways. Everything you need is already built into the heater.



An abundance of features at your fingertips

The App will transform your smart phone or tablet into the heating controller. So you have one less remote to lose!

The App lets you control every aspect of the heater, including the thermostat, timer, energy modes and the thermostat's calibration.

Zonal Heating

Control each room in your home by assigning the heaters into zones.



Voice Commands

Compatible with Google Smart Home



ADAX CLEA WiFi

Overview

Stylish and modern electric panel heater with digital controls. Fully ERP LOT20 compliant.

- Programmable thermostat and timer
- In built WiFi control
- Open window detection
- Adaptive heating start
- Slimline Norwegian design
- Simple and discrete control panel



Specs				
Room Sensors	 Electric Thermostat - accurate to (0.5 °C) range 5-35 °C. Open Window Detection - activated after temperature drop of 5 degrees in 10 Min 			
Programmer	 24 hour 7 day inbuilt timer Assign "Comfort", "sleep" and "away" modes using the timer. Create unlimited schedules 			
Manual Control	Manual thermostat adjustment			
WiFi Control	Inbuilt WiFi connectivityComplete WiFi App controlRecords energy consumption			
Display	LED digital display			
Eco Features	Open window detectionAdaptive heating start			
Installation	• 1 H wall bracket			
Protection	IP24Over heat protection			
Element	Aluminium X fin			
Flex Length	• 1.2m			
Clearances	• 50mm below, 150mm above, 50 in front.			
Material	Glass / Mild Steel			

Detail				
Guarantee	5 Years (Bodywork and Electronics)			
Manufacturer	ADAX AS			
Colours	White, Black			

Codes		Size(mm)	Weight(Kg)
CLEAH06KWT	600w	340 x 676 x 88	6.5
CLEAH08KWT	800w	340 x 790 x 88	7
CLEAH10KWT	1000w	340 x 850 x 88	8.5
CLEAH12KWT	1200w	340 x 1024 x 88	10

Codes		Size(mm)	Weight(Kg)
CLEAL06KWT	600w	222 x 964 x 88	6.5
CLEAL08KWT	800w	222 x 1144 x 88	7
CLEAL10KWT	1000w	222 x 1368 x 88	8.5

WiFi Requirements

Wi-Fi 2,4 GHz, WPA2, 802.11 b/g/n + Bluetooth iPhone (IOS 10.0 or higher) Android 5.0 or higher



Sol*Aire Heating Products LTD Big Shed New Row Eppleby DL11 7AW

(+ 44) 01325 717 899 info@solairehp.co.uk adax-solaire.co.uk/trade